

- High level ±10VDC output
- Stroke ranges from ±0.05 to ±10in
- 0.25% linearity
- Reverse polarity protection
- Double magnetic shielding
- Stainless steel housing
- Imperial or metric threaded core

#### **DESCRIPTION**

The DC-EC Series DC operated LVDTs combine a computer-designed AC LVDT with custom integral signal conditioning to achieve premium performance. Operating on a nominal ±15VDC supply, the DC-EC Series delivers an extremely linear, low noise, yet high frequency response ±10VDC output.

Innovative design and manufacturing techniques further enhance the DC-EC performance and cost efficiency. The micro-miniature components employed were meticulously selected for maximum stability and thermal performance. Vacuum encapsulation of all elements affords excellent shock and vibration tolerance, while double magnetic shielding provides the utmost protection from stray fields.

Like in most of our LVDTs, the DC-EC windings are vacuum impregnated with a specially formulated, high temperature, flexible resin, and the coil assembly is potted inside its housing with a two-component epoxy. This provides excellent protection against hostile environments such as high humidity, vibration and shock.

Available in a variety of stroke ranges from ±0.05 to ±10 inches, the DC-EC Series can be configured with a number of standard options including metric threaded core, guided core and small diameter/low mass core.

<u>Captive core option:</u> The DC-EC features an optional captive core design (available for most models) that greatly simplifies installation. The core rod and bearing assembly includes a Bronze bearing on the front end for self-alignment, while a PTFE sleeve allows low-friction travel through the stainless steel boreliner (spool tube). The core rod and the bearing assembly are both field serviceable.

Also see our other LVDTs with built-in signal conditioning: DC-SE (single-ended DC voltage), HCD (Hermetically sealed, ±DC voltage), HC-485 (RS485 digital output), and the HCT (4-20mA, 2-wire loop).

Measurement Specialties, Inc. (NASDAQ MEAS) offers many other types of sensors and signal conditioners. Data sheets can be downloaded from our web site at: http://www.meas-spec.com/datasheets.aspx

MEAS acquired Schaevitz Sensors and the **Schaevitz**<sup>™</sup> trademark in 2000.

#### **FEATURES**

- Bi-polar DC operation
- Shock and vibration tolerant
- Captive core option (available on select models)
- AISI 400 Series stainless steel housing
- CE compliant
- Calibration certificate supplied with each unit

#### **APPLICATIONS**

- Materials testing
- Z-axis position feedback for punch-presses
- Microscope X-Y stage position control
- Medical imaging
- Automotive suspension testing
- Flight simulators

#### PERFORMANCE SPECIFICATIONS

ELECTRICAL SPECIFICATIONS									
Parameter	DC-EC 050	DC-EC 125	DC-EC 250	DC-EC 500	DC-EC 1000	DC-EC 2000	DC-EC 3000	DC-EC 5000	DC-EC 10000
	±0.050	±0.125	±0.25	±0.5	±1	±2	±3	±5	±10
Stroke range	[±1.27]	[±3.17]	[±6.35]	[±12.7]	[±25.4]	[±50.8]	[±76.2]	[±127]	[±254]
Sensitivity, VDC/inch	200	80	40	20	10	5	3.3	2.0	1.0
Sensitivity, VDC/mm	7.9	3.15	1.6	0.79	0.39	0.20	0.13	0.079	0.039
Frequency response Hertz @-3dB	500	500	500	200	200	200	200	200	200
Input voltage	±15VDC	±15VDC							
Input current	±25mA	±25mA							
Output at stroke ends	±10VDC	±10VDC (Positive and increasing when the core is displaced from null position towards the cable)							
Non-linearity	±0.25%	±0.25% of FR, maximum							
Output ripple	25mVRN	25mVRMS, maximum							
Stability	0.125%	0.125% of FSO							
Output impedance	1 Ohm	1 Ohm							

ENVIRONMENTAL SPECIFICATIONS & MATERIALS			
Operating temperature	+32°F to +160°F [0°C to 70°C]		
Survival temperature	-65°F to +200°F [-55°C to 95°C]		
Shock survival	250 g (11ms half-sine)		
Vibration tolerance	10 g up to 2kHz		
Housing material	AISI 400 Series stainless steel		
Electrical connection	Cable with 4 conductors, 28AWG stranded copper, braided shield and polyurethane jacket, 39 inches [1 meter] long		

#### Notes:

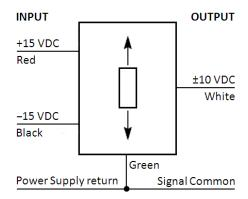
All values are nominal unless otherwise noted

Dimensions are in inch [mm] unless otherwise noted

FR: Full Range is the stroke range, end to end; FR=2xS for ±S stroke range

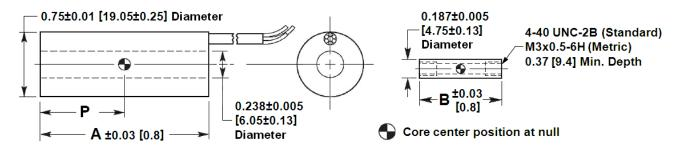
FSO (Full Scale Output): Largest absolute value of the outputs measured at the ends of the range

#### WIRING INFORMATION



### **MECHANICAL SPECIFICATIONS - NON-CAPTIVE CORE (STANDARD)**

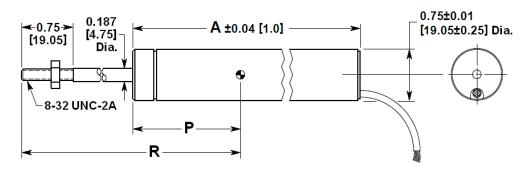
Parameter	DC-EC 050	DC-EC 125	DC-EC 250	DC-EC 500	DC-EC 1000	DC-EC 2000	DC-EC 3000	DC-EC 5000	DC-EC 10000
Main body length	2.10	2.93	3.80	5.49	7.75	11.12	16.32	20.15	35.38
"A"	[53.3]	[74.4]	[96.5]	[139.4]	[196.9]	[282.4]	[414.5]	[511.8]	[898.7]
Core length	0.75	1.25	2.00	3.00	3.80	5.30	6.20	6.20	12.00
"B"	[19.1]	[31.8]	[50.8]	[76.2]	[96.5]	[134.6]	[157.5]	[157.5]	[304.8]
Core center at null	0.50	0.93	1.35	2.20	3.18	5.3	7.55	9.53	16.58
"P"	[12.7]	[23.6]	[34.3]	[55.9]	[80.8]	[134.6]	[191.8]	[242.1]	[421.1]
Body weight oz	2.19	2.44	2.58	2.93	4.24	5.47	9.39	11.47	15.71
[gram]	[62]	[69]	[73]	[83]	[120]	[155]	[266]	[325]	[445]
Core weight oz	0.07	0.11	0.18	0.28	0.35	0.46	0.49	0.60	0.85
[gram]	[2]	[3]	[5]	[8]	[10]	[13]	[14]	[17]	[24]



Dimensions are in inch [mm]

### **MECHANICAL SPECIFICATIONS - CAPTIVE CORE OPTION**

Parameter		DC-EC 050	DC-EC 125	DC-EC 250	DC-EC 500	DC-EC 1000	DC-EC 2000	DC-EC 3000
Main body length "A"		2.48 [63.0]	3.31 [84.1]	4.18 [84.1]	5.87 [149.1]	8.13 [206.5]	11.50 [292.1]	16.70 [424.2]
Core rod position at null "R"		3.78 [96.0]	4.36 [110.7]	4.85 [123.2]	6.04 [153.4]	7.90 [200.7]	10.52 [267.2]	15.27 [387.9]
Center of core position	n at null	0.84	1.27	1.69	2.54	3.52	5.22	7.89
"P"		[21.3]	[32.3]	[42.9]	[64.5]	[89.4]	[132.6]	[200.4]
Weight	OZ	2.97	3.32	3.53	4.02	5.61	7.2	11.68
	[gram]	[84]	[94]	[100]	[114]	[159]	[204]	[331]



Dimensions are in inch [mm]

#### **ORDERING INFORMATION**

Description	Model	Part Number		
±0.050 inch LVDT	DC-EC 050	02560981-000		
±0.125 inch LVDT	DC-EC 125	02560982-000		
±0.25 inch LVDT	DC-EC 250	02560983-000		
±0.5 inch LVDT	DC-EC 500	02560984-000		
±1 inch LVDT	DC-EC 1000	02560985-000		

Description	Model	Part Number		
±2 inch LVDT	DC-EC 2000	02560986-000		
±3 inch LVDT	DC-EC 3000	02560987-000		
±5 inch LVDT	DC-EC 5000	02560988-000		
±10 inch LVDT	DC-EC 10000	02560989-000		

OPTIONS		
Metric threaded core (M3 x 0.5-6H)	ALL DC-EC	XXXXXXXXX-006
Guided core	ALL DC-EC	XXXXXXXXX-010
Small-diameter/low-mass core (consult factory for mass & dimensions)	ALL DC-EC	XXXXXXXXX-020
Captive core	DC-EC 050 thru 3000 only	xxxxxxxxx-200

Note: Add multiple option dash numbers together to determine proper ordering suffix

Example: DC-EC 1000, ±1 inch, with metric threaded and guided core, P/N 02560985-016

ACCESSORIES						
Dual rail DC power supply (±15VDC)	02291339-000					
Core connecting rod, 6 inches long, 4-40 threads	05282946-006					
Core connecting rod, 12 inches long, 4-40 threads	05282946-012					
Core connecting rod, 24 inches long, 4-40 threads	05282946-024					
Core connecting rod, 36 inches long, 4-40 threads	05282946-036					
Core connecting rod, 6 inches long, M3x0.5 metric threads	05282977-006					
Core connecting rod, 12 inches long, M3x0.5 metric threads	05282977-012					
Mounting block	04560950-000					

Refer to our "Accessories for LVDTs" data sheet for our LVDT signal conditioning instrumentation and other accessories.

#### 联系方式



电子邮箱:sales@bill-well.com