



- 750 and 1500 Grams-Force
- High Level Output
- Interchangeable
- Industry Standard Packaging
- CE Compliance

VRoHS

CE

DESCRIPTION

The FS20 is a low compression force sensor that creates new markets previously unrealizable due to cost and performance constraints. The FS20 offers normalized zero and span for interchangeability and is thermally compensated for changes in zero and span with respect to temperature.

The FS20 incorporates MEAS' proprietary Microfused™ technology which employs micromachined silicon piezoresistive strain gages fused with high temperature glass to a high performance stainless steel substrate. Microfused™ technology eliminates age-sensitive organic epoxies used in traditional load cell designs providing excellent long term span and zero stability. The FS20 measures direct force and is therefore not subject to lead-die fatigue failure common with competitive designs which use a pressure capsule embedded within a silicone gel-filled cavity. Operating at very low strains, Microfused™ technology provides an essentially unlimited cycle life expectancy, superior resolution, and high over-range capabilities.

The FS20 brings your OEM product to life whether you need thousands or millions of load cells annually. Although the standard model is ideal for a wide range of applications, our dedicated design team at our Load Cell Engineering Center is ready to provide you with custom designs for your OEM applications.

Please refer to the FC22 and FC23 for higher force applications.

FEATURES

- Small Size
- Low Noise
- Robust: High Over-Range Capability
- High Reliability
- Low Deflection
- Essentially Unlimited Cycle Life Expectancy
- Low Off Center Errors
- Fast Response Time
- Industry Standard Packaging
- 750 and 1500 Grams-Force Range
- Reverse Polarity Protected

APPLICATIONS

- Robotics End-Effectors
- Variable Force Control
- Load and Compression Sensing
- Pumps
- Contact Sensing
- Weighing
- Household Appliances

FS20 Low Force Compression Load Cell

STANDARD RANGES

| Range | Grams-Force |
|-----------|-------------|
| 0 to 750 | • |
| 0 to 1500 | • |

PERFORMANCE SPECIFICATIONS

| Supply Voltage: 5.0V, Ambient Temperature: 25°C (unless otherwise specified) | | | | | | |
|--|-------|------|------|-------|-------|--|
| PARAMETERS | MIN . | ΤΥΡ | MAX | UNITS | NOTES | |
| Span | 2.85 | 3 | 3.15 | V | 1 | |
| Zero Force Output | 0.95 | 1 | 1.05 | V | 1 | |
| Accuracy (non linearity, hysteresis, and repeatability) | | ±1 | | %Span | 2 | |
| Output Resistance | | | 5 | Ω | | |
| Temperature Error – Span | -2.5 | | 2.5 | %Span | 3 | |
| Temperature Error – Zero | -1.5 | | 1.5 | %Span | 3 | |
| Long Term Stability (1 year) | | ±1 | | %Span | | |
| Compensated Temperature | 0 | | 50 | °C | | |
| Operating Temperature | 0 | | 70 | °C | | |
| Storage Temperature | -20 | | +85 | °C | | |
| Maximum Overload | | | 2.5X | Rated | | |
| Supply Voltage | 3.3 | 5 | 12 | Vdc | | |
| Isolation Resistance (250Vdc) | 50 | | | МΩ | | |
| Deflection at Rated Load | | | 0.05 | mm | | |
| Humidity | 0 | | 90 | %RH | | |
| Creep (20 minutes at FS input) | | 1 | | %Span | | |
| Weight | | 5.31 | | grams | | |

For custom configurations, consult factory.

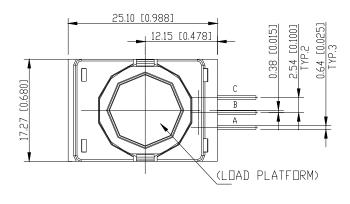
Notes

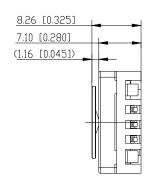
- Ratiometric to supply. Best fit straight line
- Maximum temperature error over compensated range with respect to 25°C.

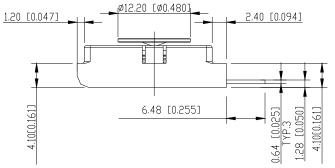
CE Compliance

IEC61000-4-2 [4 KV/4 KV (Air/Contact)] IEC61000-4-3 (3 V/m) IEC55022 Class A

DIMENSIONS

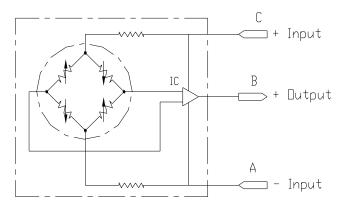




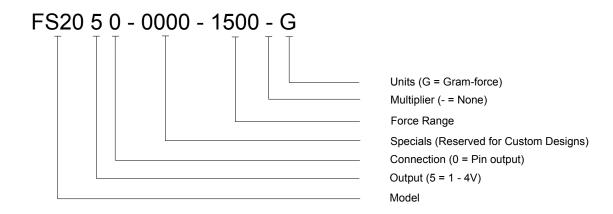


CONNECTIONS

AMPLIFIED PIN OUT:



ORDERING INFORMATION





广东省深圳市南山区创业路怡海广场东座2407 邮编:518000 电话:+86 755 2641 9890 传真:+86 755 2641 9680

电子邮箱:sales@bill-well.com