

- **Tension and/or Compression**
- **High Stiffness**
- For Static and Dynamic Applications
- **Threaded Female Mechanical Fitting**

DESCRIPTION

The XFTC321 series has been specifically developed to measure tension and compression in static and dynamic applications. The miniature size facilitates testing where space is at a premium. The sensing element is fitted with a fully temperature compensated Wheatstone bridge equipped with high stability micro-machined silicon strain gages. The use of silicon strain gages optimizes the load cell's performance at low ranges and frequencies. A strain relief spring strengthens the cable output. With two female threads, the XFTC321 is easily installed in industrial or OEM applications.

many years of experience designer and manufacturer as а of sensors. Measurement Specialties, Inc. often works with customers to design or customize sensors for specific uses and testing environments.

To meet your needs we also offer complete turnkey systems. The matched components (sensor, power, amplifier and digital display) are formatted, calibrated and ready for immediate use.

FEATURES

- Aluminum or stainless steel body
- **Tension and Compression**
- Heavy duty
- Sealed version optional
- Easy to customize threads

APPLICATIONS

- Dynamic strain cylinder regulation
- Miniature press-fit device
- Laboratory
- Robotics regulation
- Small size actuators

STANDARD RANGES

F.S. Ranges in N	500 - 1k	2k	5k - 10k
F.S. Ranges in lbf	100 - 200	400	1k - 2k
Stiffness in N/m	3x10 ⁷	1x10 ⁸	2x10 ⁹ to 4x10 ⁹
Stiffness in lbf/ft	2.10x10 ⁶ to 4.1x10 ⁶	6.9x10 ⁶	1.4x10 ⁸ to 2.7x10 ⁸
Materials	Aluminum Alloy	Stainless Steel	

PERFORMANCE SPECIFICATIONS

All values are typical at temperature 20±1°C

PARAMETERS		
Operating Temperature Range (OTR)	-40 to 120° C [-40 to 248° F]	
Compensated Temperature Range (CTR)	0 to 60° C (32 to 140° F)	
Zero Shift in CTR	<2% F.S. / 50° C [/100° F]	
Sensitivity Shift in CTR	<2% of reading / 50° C [/100° F]	
Range (F.S.)	0-500N to 0-10kN [0-100 lbf to 0-2klbf]	
Over-Range		
Without Damage	2 x F.S.	
Without Destruction	3 x F.S.	
Accuracy		
Linearity	≤±0.5% F.S.	
Hysteresis	≤±0.5% F.S.	

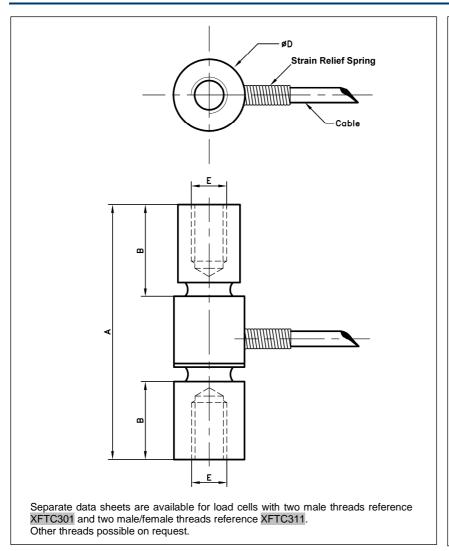
Electrical Characteristics

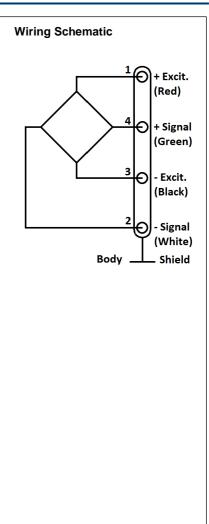
Model	XFTC321
Supply Voltage	10Vdc
F.S. Output	±100mV, ±50mV for 500N model
Zero Offset	<±10 mV
Input Impedance/Consumption	1000 to 3000Ω
Output Impedance	500 to 1000Ω
Insulation under 50Vdc	≥100MΩ

Notes

- 1. Shielded cable with 4 wires (AWG36/28), standard length 2 m [6.5 ft] with strain relief spring
- 2. Material: Body in stainless steel or aluminum alloy depending on F.S.
- 3. Protection Index: IP50 (other levels available on request)
- 4. CE conformance according to EN 61010-1, EN 50081-1, EN 50082-1

DIMENSIONS & WIRING SCHEMATIC (IN METRIC AND IMPERIAL)





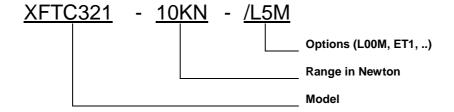
Dimensions in mm [inch]

Full Scale Range in N [in lbf]	500-1k [100 - 200]	2k [400]	5k-10k [1k – 2k]
Α	36 [1.42]		46 [1.81]
В	11 [0.43]		13 [0.51]
С	12.5 [0.49]		14 [0.55]
ØD	10 [0.39]		16 [0.63]
E Thread	M5		M10
Internal depth	8 [0.31]		10 [0.39]
Material	Aluminum	Stainless Steel	Stainless Steel
Stiffness in N/m	3x10 ⁷	1x10 ⁸	2x10 ⁹ to 4x10 ⁹
Stiffness in lbf/ft	2.1x10 ⁶ to 4.1x10 ⁶	6.9x10 ⁶	1.4x10 ⁸ to 2.7x10 ⁸

OPTIONS

ET1	: CTR -20 to 100° C [-4 to 212° F]
ET2	: CTR -40 to 120° C [-40 to 248° F]
ET3	: CTR -40 to 150° C [-40 to 302° F] OTR=CTR
НА	: Accuracy (CNL&H) ≤±0.5% F.S.
L00M	: special cable length, replace "00" with total length in meters

ORDERING INFO



联系方式



广东省深圳市南山区创业路怡海广场东座2407邮编:518000 电话: +86 755 2641 9890 传真:+86 755 2641 9680

电子邮箱:sales@bill-well.com