



# **1230** UltraStable™

## **SPECIFICATIONS**

- PC Board Mountable Pressure Sensor
- 0-100 mV Output
- Current Excitation
- Gage, Differential, and Absolute
- Temperature Compensated

The 1230 is a high performance temperature compensated, piezoresistive silicon pressure sensor packaged in a dual-in-line configuration. It uses Measurement Specialties' proprietary UltraStable™ die to provide excellent performance and long-term stability over wide temperatures.

Integral temperature compensation is provided over a range of -20°C to +85°C using laser-trimmed resistors. An additional laser-trimmed resistor is included to normalize pressure sensitivity variations by programming the gain of an external differential amplifier. This provides sensitivity interchangeability of  $\pm$ 1%. Absolute, differential and gage pressure ranges from 0-15 to 0-100 psi are available. Multiple lead and tube configurations are available for different applications.

Please refer to the 1210 and 1220 for information on products with operating pressures less than 0-15 psi. For voltage excitation, please refer to the Model 1240.

# FEATURES

Dual-in-Line Package -20°C to +85°C Compensated Temperature Range ±0.1% Non Linearity 1.0% Interchangeable Span (provided by gain set resistor) Solid State Reliability

#### **APPLICATIONS**

Medical Instruments Altitude Measurement Process Control Factory Automation Handheld Calibrators Environmental Control

#### STANDARD RANGES

Range	psia	psid	psig
0 to 2		•	•
0 to 5		•	•
0 to 15	•	•	•
0 to 30	•	•	•
0 to 50	•	•	•
0 to 100	•	•	•

# PERFORMANCE SPECIFICATIONS

Supply Current: 1.5 mA

Ambient Temperature: 25°C (unless otherwise specified)

PARAMETERS	MIN	ТҮР	MAX	UNITS	NOTES		
Span	75	100	150	mV	1		
Zero Pressure Output	-2		2	mV			
Pressure Non Linearity	-0.1	±0.05	0.1	%Span	2		
Pressure Hysteresis	-0.1	±0.01	0.1	%Span			
Input Resistance	2200	4000	5800	Ω			
Output Resistance		4200		Ω			
Temperature Error – Span	-0.5	±0.3	0.5	%Span	3		
Temperature Error – Zero	-0.5	±0.1	0.5	%Span	3		
Temperature Coefficient – Resistance		0.15		%/ºC	3		
Thermal Hysteresis – Zero		±0.05		%Span	3		
Short Term Stability (Offset & Span)		±0.05		%Span	4		
Long Term Stability (Offset & Span)		±0.1		%Span	5		
Supply Current	0.5	1.5	2.0	mA			
Response Time (10% to 90%)		1.0		mS	6		
Output Noise (10Hz to 1kHz)		1.0		μV p-p			
Pressure Overload			ЗX	Rated	7		
Compensated Temperature	-20		+85	°C			
Operating Temperature	-40		+125	°C			
Storage Temperature	-50		+150	°C			
Weight			3	grams			
Solder Temperature	250ºC Max 5 S	ec.					
Media	Non-Corrosive Dry Gases Compatible with Silicon, Pyrex,						

Non-Corrosive Dry Gases Compatible with Silicon, Pyrex, RTV, Gold, Ceramic, Nickel, and Aluminum

#### Notes

1. Ratiometric to supply current. Span for 2PSI is 30 to 60mV.

2. Best fit straight line. Non Linearity for 2 PSI is  $\pm 0.2\%$  and 5 PSI is  $\pm 0.5\%$ .

3. Maximum temperature error between -20°C and +85°C with respect to 25°C.

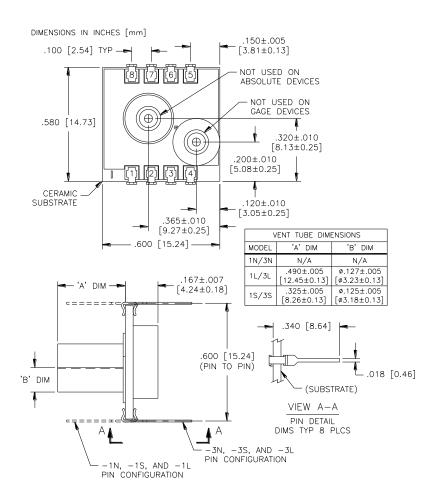
4. Short term stability over 7 days with constant current and temperature.

5. Long term stability over a one year period with constant current and temperature.

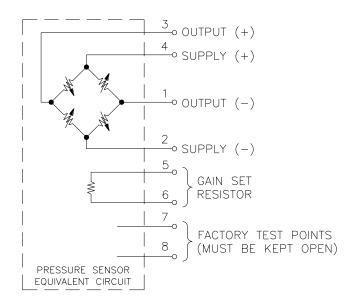
6. For a zero-to-full scale pressure step change.

7. 2X maximum for 100 psi device.

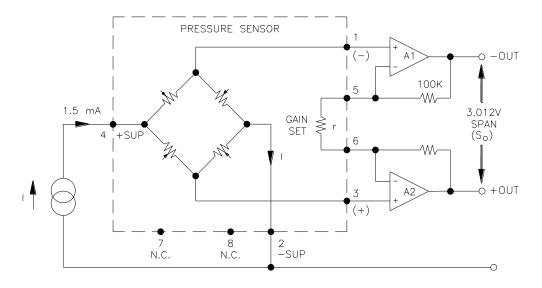
# DIMENSIONS



**CONNECTIONS** 

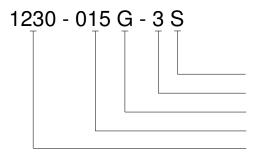


### **APPLICATION SCHEMATIC**



APPLICATION SCHEMATIC

#### ORDERING INFORMATION



Pressure Tubes (L = Long, S = Short, N = None) Lead Configuration (1,3 - See Dimensions Diagram) Type (G= Gage, A = Absolute, D = Differential) Pressure Range Model

联系方式



地址:深圳市南山区创业路怕海广场东座 2408 邮编: 518000 电话: (+86) 0755 2641 9890 传真: (+86) 0755 2641 9680 电子邮箱: sales@bill-well.com