


地址:广东省深圳市南山区创业路恰海广场东座2408 网址:www.bill-well.com 电话:0755-26419890 传真:0755-26419680 邮箱:sales@bill-well.com



KMXP SERIES

Anisotropic Magneto-Resistive (AMR) Linear Position Sensors

Position sensors play an increasingly important role in many industrial, robotic and medical applications. Advanced applications in harsh environments need sensors that perform well, even when exposed to oil, dirt and dust.

The TE Connectivity KMXP position sensor is the right choice to meet those needs thanks to its Magneto Resistive technology and available form factors. The KMXP sensor provides greater precision than commonly used Hall sensors and is designed to provide reliable and accurate measurements in harsh environments including high temperatures.

The sensor measuring principle is based on the anisotropic magneto resistance effect (AMR effect).

The sensors are offered in two different DFN packages for multiple orientation options. These packages can be easily integrated to almost any automated assembly process.

FEATURES

- High Resolution and high precision –
 Magneto Resistive (MR) sensor with
 contactless measurement which provides
 accuracy of 10-50 µm in ranges between 1 –
 5 mm.
- Easy Assembly DFN package ideal for any PCB assembly processes.
- Tape & Reel packaging for easy integration
- Design Freedom Perpendicular or flat soldering versions and a small sensor wall thickness for large application air gaps.
- Superior Performance Up to 150°C, EMC proof in any dirty environment and insensitive to dirt, oil or dust.

APPLICATIONS

Contactless linear or angular position measurement in applications like:

- Industrial machinery like sawing or drilling equipment
- Medical high precision mechanical controls like bed control, advanced prosthesis steering, precision catheters, X-ray equipment, or syringe pumps
- Robotics in industrial automation

地址:广东省深圳市南山区创业路恰海广场东座2408 网址:www.bill-well.com 电话:0755-26419890 传真:0755-26419680 邮箱:sales@bill-well.com

MEASUREMENT PRINCIPLE

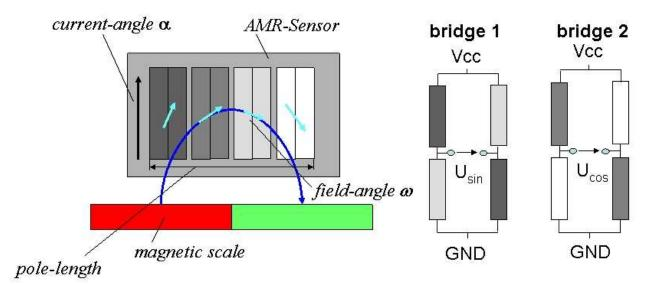


Figure 1: principle function of the sensor

The KMXP sensors consist of two magneto resistive Wheatstone bridges, whose resistors are placed in a such way that the characteristic magnetic field distribution of a magnetic scale with matching pole pitch produces a sine and a cosine signal output when the sensor is moved along the scale.

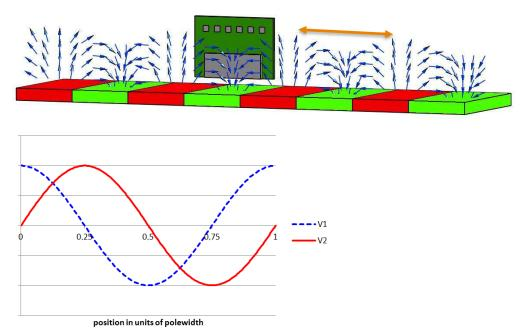


Figure 2: typical application of a PCB mounted KMXP sensor moving relative to a magnetic pole and the corresponding output signal voltage depending on sensor position



地址:广东省深圳市南山区创业路恰海广场东座2408 网址:www.bill-well.com 电话:0755-26419890 传真:0755-26419680 邮箱:sales@bill-well.com

PERFORMANCE SPECIFICATIONS

PARAMETER	SYMBOL	COND.	Түре	Min	Түр	Max	Unit
1. Operating Limits							
Max. supply voltage	V _{cc,max}		all			10	V
Max. current (both bridges)	I _{cc,max}		KMXP 1000 KMXP 2000/5000			5 10	mA
Operating temperature	T _{op}		all	-40		+150	°C
Storage temperature	T _{st}		all	-40		+150	°C
2. Sensor Specifications	s (T=25 °C)			•	•	•	•
Supply voltage	Vcc		all		5		V
Pole pitch 1)	р		KMXP 1000 KMXP 2000 KMXP 5000		1000 2000 5000		μm
Air gap package front – magnetic scale 2)	D		KMXP 1000 KMXP 2000 KMXP 5000	0.1 0.2 0.5	0.4 0.8 2	0.8 1.8 4	mm
Resistance (both bridges)	Rb		KMXP 1000 KMXP 2000/5000	2000 1000	3000 1500	4000 2000	Ω
Output signal range	ΔV _n /V _{cc}	A, B	all	18	22	26	mV/V
Offset voltage	V _{n off}	A, B	all	-1	0	+1	mV/V
3. Sensor Specifications	5	•	•	•		ı	· ·
TC of amplitude	TCSV	A, C	All		-0.35		%/K
TC of resistance	TCBR	A, C	All		+0.35		%/K
TC of offset	TCVoff	A, C	all	-4	0	+4	μV/V/K

n = 1;2 (bridge number); Stress above one or more of the limiting values may cause permanent damage to the device. Exposure to limiting values for extended periods may affect device reliability.

¹⁾ Other pole pitches on request

²⁾ Typical values for conventional magnetic scales. Air gap for maximum accuracy depends on the used scale.



地址:广东省深圳市南山区创业路恰海广场东座2408 网址:www.bill-well.com 电话:0755-26419890 传真:0755-26419680 邮箱:sales@bill-well.com

MEASUREMENT SET UP CONDITIONS

PARAMETER	SYMBOL	Unit	CONDITION				
A. Set Up Conditions							
Ambient temperature	Т	°C	T = 25 °C (unless otherwise noted)				
Supply voltage	V _{cc}	V	Vcc = 5 V				
Applied magnetic field	Н	kA/m	H > 10 kA/m				
B. Sensor Specifications (T=25 °C, 360° turn , H=25 kA/m , Vo _{max} >0, Vo _{min} <0)							
Output signal range	$\Delta V_n / V_{cc}$	mV/V	$\Delta V_n / V_{cc} = (V_{n \text{ max}} - V_{n \text{ min}}) / V_{cc}$				
Signal offset	V _{off n}	mV/V	$V_{\text{off n}} = (V_{\text{n max}} + V_{\text{n min}}) / V_{\text{cc}}$				

C. Sensor Specifications (T=	:-25°C, +125°C)		
Ambient temperatures	Т	°C	T ₁ = -25 °C, T ₀ = +25 °C, T ₂ = +125 °C
TC of amplitude	TCSV	%/K	$TCV = \frac{1}{(T_2 - T_1)} \cdot \frac{\frac{\Delta V_n}{V_{cc}}(T_2) - \frac{\Delta V_n}{V_{cc}}(T_1)}{\frac{\Delta V_n}{V_{cc}}(T_1)} \cdot 100\%$
TC of resistance	TCBR	%/K	$TCR = \frac{1}{(T_2 - T_1)} \cdot \frac{R_n(T_2) - R_n(T_1)}{R_n(T_1)} \cdot 100\%$
TC of offset	TCVoff	μV/(VK)	$TCVoff_n = \frac{Voff_n(T_2) - Voff_n(T_1)}{(T_2 - T_1)}$

n = 1;2 (bridge number)

BLOCK DIAGRAM

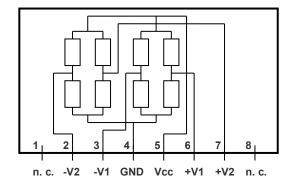


Figure 3a: KMXP 1000/2000

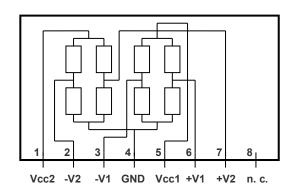


Figure 3b: KMXP 5000

地址:广东省深圳市南山区创业路恰海广场东座2408 网址:www.bill-well.com 电话:0755-26419890 传真:0755-26419680 邮箱:sales@bill-well.com

EXAMPLE OF PRINTED CIRCUIT BOARD ASSEMBLY




Figure 4: Flat mounted KMXP on a PCB

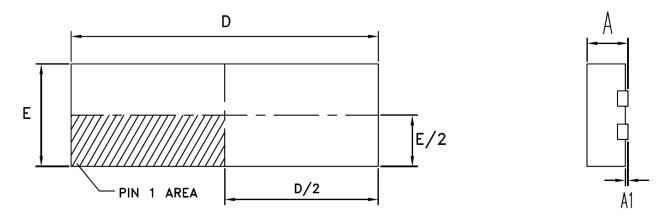
PIN ASSIGNMENT

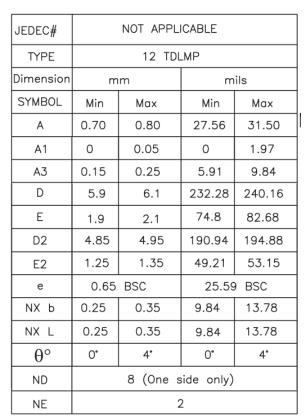
The pin assignment is pin compatible for all KMXP types and allows a common PCB layout for all types:

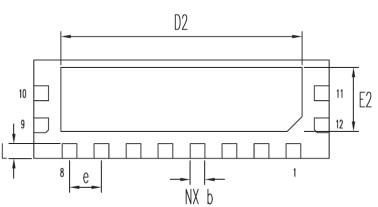
Pin	1	2	3	4	5	6	7	8	9	10	11	12
KMXP5000	Vcc2	-V2	-V1	GND	Vcc1	+V1	+V2	N/C	N/C	N/C	N/C	N/C
KMXP2000	N/C	-V2	-V1	GND	Vcc	+V1	+V2	N/C	N/C	N/C	N/C	N/C
KMXP1000	N/C	-V2	-V1	GND	Vcc	+V1	+V2	N/C	N/C	N/C	N/C	N/C

地址:广东省深圳市南山区创业路怡海广场东座2408 网址: www.bill-well.com 电话: 0755-26419890 传真: 0755-26419680 邮箱: sales@bill-well.com

PHYSICAL DIMENSIONS







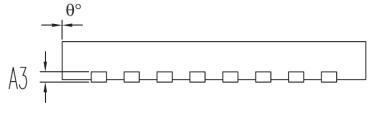


Fig. 5: Physical dimensions of sensor package

Reflow profile for this package according to IPC/JEDEC J-STD-020 Revision D.1 (March 2008).



地址:广东省深圳市南山区创业路怡海广场东座2408 网址: www.bill-well.com 电话: 0755-26419890 传真: 0755-26419680 邮箱: sales@bill-well.com

APPLICATION EXAMPLE

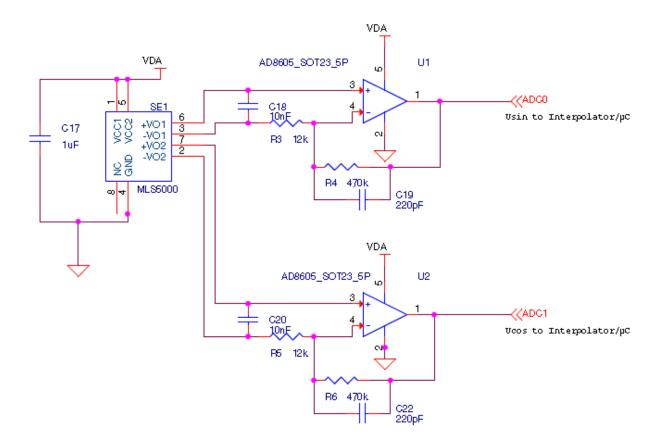


Fig. 6: Exemplary hardware configuration for the usage with a conventional microcontroller using an Analog Devices AD8605 amplifier for the preprocessing of the sensor signals.



地址:广东省深圳市南山区创业路怡海广场东座2408 网址:www.bill-well.com 电话:0755-26419890 传真:0755-26419680 邮箱:sales@bill-well.com

ORDERING CODES

Part Number	Part Description	Pole Pitch
G-MRCO-051	KMXP1000 MLS 1MM PITCH DFN	1 mm
G-MRCO-050	KMXP2000 MLS 2MM PITCH DFN	2 mm
G-MRCO-052	KMXP5000 MLS 5MM PITCH DFN	5 mm
G-MRCO-055	KMXP1002 1MM PITCH VERTICAL	1 mm
G-MRCO-056	KMXP2002 2MM PITCH VERTICAL	2 mm
G-MRCO-057	KMXP5002 5MM PITCH VERTICAL	5 mm